

Timber Collection 2024





Contents

TIMBER 6 Bolney 20 Albany 26 Sorrento 38 Plank 42 Dana 48 Roble 70 Sherwood New England 88 Old England 92 98 Cornis 100 Pine 108 **ACCESSORIES**



What is FSC®?

Sustainability is incorporated into all our core values at Alexander Rose. An example of our commitment can be seen on the tick tree logo found on all our wooden furniture, as awarded by the FSC® (Forest Stewardship Council®). Their small but mighty symbol represents the responsible forestry behind every piece of our garden furniture within our beautiful timber ranges.

For our wooden products to carry the FSC® label, the forests from which we source our timber must meet stringent criteria, including compliance with all applicable laws & regulations, the well-being of all workers, rights of ownership for all indigenous people and the commitment to restoration of ecosystem services.

We source sustainable materials and work with factories that demonstrate fair and appropriate employee conditions. Wherever possible, the waste generated from our production process is recycled and our products aren't unnecessarily over packaged.

It's important for us that we prioritise our environmental and ethical responsibilities, both now and for the future, and for us, being FSC® certified is an important part of that ongoing commitment.



Look for FSC® certified products





Bolney



Our Bolney range showcases beautiful, strong timber garden furniture, made from Acacia. This dense hardwood is a rich brown colour, with an attractive marbled grain.

There is a slatted style swing seat to harmonise with the bench and chair design. The stylish backless bench, when paired up with the rectangular dining table makes the perfect picnic set. The Bolney Bar set consists of a slatted style bar, a high table with stools, giving you all the support you need to raise the bar with your mates, over a glass or two!

This timber is extremely durable - so you can be confident it'll last for many years to come, even with the good old English weather. We recommend treating annually with our Timber Treatment to nourish the wood and maintain the original colour for longer.



dark acacia

^{*}For full warranty information, please visit: www.alexander-rose.co.uk/about/our-warranty



AC1401 AC1402





Beautiful Figurative Grain

We have hand selected every piece of timber to ensure each piece of furniture in the Bolney range has a unique and distinctive finish which highlights the striking marble effect grain. The timber is sanded by hand to give a super smooth finish.





AC1412 AC1411 AC1413







AC1412





AC1408 AC1410







AC1415 AC1416

Bolney



Armchair

code: AC1401 H 865 W 535 D 590 Wt 9kg



Side Chair

code: AC1423 H 865 W 450 D 590 Wt 8kg



Armchair Cushion

code: AC1401C

Sand



Square Table 0.8m

code: AC1402 H 740 W 800 D 800 Wt 22kg Seats 2 - 4 people



Rectangular Table 1.6m x 0.8m

code: AC1403 H 740 W 800 L 1600 Wt 28kg Seats 4 - 6 people



Round Table 1.3m

code: AC1404 H 740 DM 1300 Wt 31kg Seats 4 - 6 people



Companion Table

code: AC1407 H 620 W 570 D 470 Wt 7kg



4ft Bench

code: AC1405 H 865 W 1200 D 590 Wt 24kg



Swing Seat

code: AC1421 H 1900 W 1830 D 1370 Includes seat pad

Bolney



Lounge Chair

code: AC1412
H 765 W 700 D 710 Wt 16kg
Includes 1 scatter cushion



2 Seater Sofa

code: AC1411
H 765 W 1400 D 710 Wt 24kg
Includes 2 scatter cushions



Coffee Table

code: AC1413 H 350 W 600 L 1200 Wt 11kg



Adjustable Sling Sunbed

code: AC1408 H 300 W 600 D 2025 Wt 22kg



Sunbed Side Table

code: AC1410 H 300 W 350 L 435 Wt 4kg



Backless Bench 4ft

code: AC1420 H 450 W 1200 D 380



Bar w/ Shelves

code: AC1416 H 1050 W 1200 D 600



Bar Stool

code: AC1415 H 1050 W 400 D 510



Bar Table 0.8m x 0.8m

code: AC1414 H 1050 W 800 D 800





Albany



Albany is a mini-series of some of our most iconic traditional benches over our three-decade foray into garden furniture.

The benches are made from dark Acacia, which is a dense durable hardwood, also known as Pheasant wood. It has exotic grain patterns, making each piece unique and extremely eye-catching. Understandably, your friends may expect to be entertained with a banquet!



dark acacia

 $[\]hbox{``For full warranty information, please visit: www.alexander-rose.co.uk/about/our-warranty}$









AC1355E 556OAT

Albany



Broadfield Bench 4ft

code: AC1104E H 870 W 1220 D 580



Broadfield Bench 5ft

code: AC1105E H 870 W 1460 D 580



Companion Set

code: AC1223E H 870 W 1790 D 720



Turnberry Bench 4ft

code: AC1350E H 970 W 1290 D 620



Turnberry Bench 5ft

code: AC1351E H 970 W 1540 D 620



Folding Tea For Two Set

code: AC1354E

Chair - H 910 W 470 D 600

Table - H 730 W 650 D 650



Folding Steamer Chair

code: AC1355E H 960 W 560 D 1500





Sorrento



Invite your imagination on a journey to this beautiful Southern Italian peninsula, where you're sipping Limoncellos and snacking on olives and nuts, and before too long realise that you are in fact in your own garden enjoying the most luxurious of all of our garden furniture, the Sorrento.

This premium range has been a real success with our customers, which is why we've now introduced a dining set to the collection, alongside the award winning existing lounge set.

Using FSC® 100% quality Teak sourced from sustainable forests in Brazil, it's incredibly hard wearing and durable and will weather and age beautifully over time. You also get a 10 year warranty with all Teak products.

We supply easy to use waterproof shower-cap covers to slip over the cushions when not in use.



teak

 $[\]hbox{``For full warranty information, please visit: www.alexander-rose.co.uk/about/our-warranty}$



International Design Award

Our in-house designers of the Sorrento Lounge were the proud winners of an International Design Award in 2021. Key to the success was the material selection, along with the form of the modules and acute attention to detail.

















Sorrento



Mid Module

code: 203

H 900 W 1000 D 1100 Wt 42kg



Nie

Comes with protective cushion covers



Corner Module

code: 206

H 900 W 1100 D 1100 Wt 55kg

Comes with protective cushion covers



Grafito





Mid Module w. Extension Table

code: 207

H 900 W 1300 D 1100 Wt 46kg



SESSORIA N.: I.I

Comes with protective cushion covers



End Module w. Arm

code: 212

H 900 W 1200 D 1100 Wt 46kg



Niebla

Comes with protective cushion covers



Ottoman

code: 208

H 380 W 1000 D 1000 Wt 28kg



Grafito



Niebla

Comes with protective cushion cover



Coffee Table

code: 210

H 220 W 1000 D 1000 Wt 21kg



Adjustable Sunbed

code: 213

H 300/1000 W 665 D 2120 Wt 34kg



Niebla



Sorrento



Armchair

F

Armchair Seat Pad

code: 231

H 860 W 700 D 620 Wt 11kg

code: 231C







Rectangular Table 2.4m

77

Rectangular Table 3.0m

code: 223

H 740 W 1000 L 2400 Wt 98kg

Seats 6 - 8 people

code: 228

H 740 W 1000 L 3000 Wt 117kg

Seats 6 - 10 people





Plank



Our Plank range signifies strength, simplicity and practicality. Using tried and tested construction methods to create very striking, bold pieces of furniture.

The tables come in 2.4m and 3.0m and the Teak top is made using 5 hand-selected planks, picked for their consistent colour and grain. The stretcher rail locates into the cross frames with a locking peg – a traditional joinery detail with a modern twist.

The benches are 1.2m long and can sit alongside the table, or as a standalone bench. Our favourite set up is to pair the table with 2 benches on one side, sitting opposite either our San Marino, Monte Carlo or Cordial woven armchairs.

Plank is a range for those who love excellent quality furniture which makes a real statement.



teak

 $[\]hbox{``For full warranty information, please visit: www.alexander-rose.co.uk/about/our-warranty}$





222 262

Plank







Plank Table 2.4m

Plank Table 3.0m

Plank Bench 1.2m

code: 222
H 740 W 1000 L 2400 Wt 106kg
Seats 6 - 8 people

code: 221
H 740 W 1000 L 3000 Wt 121kg
Seats 8 - 10 people

code: 262 H 440 W 1200 D 400 Wt 11kg



Teak Royal Park Bench 6ft

code: 218

H 920 W 1830 D 630 Wt 42kg Bench comes pre-assembled





Dana

10 Year Warranty*

The ever-increasing appreciation for Danish design has led us to increase our offering for our durable Teak, Dana dining sets. The design team have come up with two new tables that will certainly wow your dinner guests!

The 2.15m, 6-seater rectangular boat shape table, fits nicely between the 1m, 4-seater and 2.7m, 8-seater, and the 1.4m round table, is a generous 4- seater and can easily take 6 people is required. These four dining table choices all look stunning with the Dana dining chair, for a fantastic Scandinavian Smorgasbord!



teak



natural weave

 $[\]hbox{``For full warranty information, please visit: www.alexander-rose.co.uk/about/our-warranty}$





Oozing Danish Heritage

The Dana seat pad is woven from a durable outdoor rope. With reference to traditional paper-cord weaving seen on Danish classics, the natural cord offsets the Teak, giving the chair visual harmony and balance.








Inspired Craftmanship & Sophistication

The clean lines and simple silhouettes of this collection make for very contemporary and elegant garden furniture, which looks beautiful on any patio or terrace.





245-GRAFITO 251-GRAFITO 257



Dining Armchair w. Natural Rope Seat

Dining Table

code: 242
H 725 W 625 D 565 Wt 6kg
Comes with protective seat cover

code: 243
H 740 W 1000 D 1000 Wt 15kg
Seats 2 - 4 people



Rectangular Table 2.15m

code: 259

H 740 W 1000 L 2150 Wt 34kg

Seats 6 - 8 people



Dining Table 2.7m



Round Table 1.4m

code: 244 code: 239

H 740 W 1000 L 2700 Wt 58kg H 740 W 1400 D 1400 Wt 26kg

Seats 6 - 10 people Seats 4 - 6 people



Lounge Armchair

2 Seater Sofa



Coffee Table

code: 245 H 755 W 810 D 830 Wt 21kg



code: 251 H 755 W 1540 D 830 Wt 32kg

Grafito Niebla
Includes 2 scatter cushions

code: 257 H 400 W 700 L 1300 Wt 8kg







If you're after clean and unfussy garden furniture, with an emphasis on natural materials and quality craftsmanship, which also scores highly in terms of durability, look no further.

Roble has an expected lifespan of 25. If left to age naturally, your garden furniture will slowly turn a beautiful silvery-grey colour. Or, if you're keen to preserve the colour, it can be treated with the Alexander Rose Colour Protector. Follow with Timber Shield to create a protective barrier against water and moisture.



roble

 $[\]hbox{``For full warranty information, please visit: www.alexander-rose.co.uk/about/our-warranty}$







Ergonomic Comfort

Our folding carver exudes sophistication. It has a tall, slightly curved back, designed to shape to your body as you sit and relax. It looks striking as the accompanying chair to the Bengal table, which comes as a pedestal, or a folding table.









148 109 556OAT















150CS 159X







151HB 156





Folding Tea For Two Set

code: 179

Chair - H 810 W 460 D 500 Wt 5kg Table - H 730 W 700 D 700 Wt 11kg



Folding Carver

H 1050 W 570 D 640 Wt 5.5kg see page 120 for cushion options



Folding Recliner

code: 107
H 1110 W 600 D 730 Wt 6kg
see page 120 for cushion options



Armchair

code: 115
H 1060 W 630 D 550 Wt 9kg
see page 120 for cushion options



Roble Broadfield Armchair

code: 106
H 870 W 620 D 600 Wt 10.5kg
see page 120 for cushion options



Folding Sling Recliner

code: 131CH
H 1110 W 600 D 700 Wt 9.5kg



Folding Table 1.3mØ

code: 145 H 750 DM 1300 Wt 27kg Seats 4 people



Pedestal Table 1.45mØ

code: 124
H 740 DM 1450 Wt 41kg
Seats 6 - 8 people



Pedestal Table w. Integral Lazy Susan 1.75mØ

code: 147 H 740 DM 1750 Wt 53kg Seats 8 - 10 people



Swingseat

code: 193

H 1880 W 2230 D 1500 Wt 61kg



en Ecru

see page 120 for cushion options



Folding Steamer Chair

code: 148 H 1110 W 600 D 730 Wt 6kg

see page 120 for cushion options



Folding Occasional Table

code: 109

H 510 W 530 D 530 Wt 5kg



Roble Royal Park Bench 5ft

code: 137

H 920 W 1530 D 630 Wt 36kg Bench comes pre-assembled



Roble Royal Park Bench 6ft

code: 134

H 920 W 1830 D 630 Wt 39kg Bench comes pre-assembled



Roble Royal Park Bench 8ft

code: 133

H 920 W 2440 D 630 Wt 48kg Bench comes pre-assembled



Roble Broadfield Bench 4ft

code: 104
H 870 W 1220 D 580 Wt 16kg
see page 120 for cushion options



Roble Broadfield Bench 5ft

code: 105
H 870 W 1460 D 580 Wt 22kg
see page 120 for cushion options



Roble Companion Set

code: 129
H 870 W 1790 D 720 Wt 36kg
see page 120 for cushion options



Roble Turnberry Bench 4ft

code: 132
H 970 W 1290 D 620 Wt 21kg
see page 120 for cushion options



Roble Turnberry Bench 5ft

code: 114
H 970 W 1540 D 620 Wt 24kg
see page 120 for cushion options



Roble St. George Bench 5ft

code: 117 H 920 W 1460 D 620 Wt 30kg



High Back Bench 5ft

code: 111 H 1080 W 1510 D 710 Wt 29kg



Tivoli Bench 4ft

code: 152 H 840 W 1110 D 600 Wt 15kg



Stacking Sling Armchair

code: 150CS H 845 W 610 D 600 Wt 8kg



Stacking Armchair

code: 150HB
H 945 W 610 D 600 Wt 9kg
see page 120 for cushion options



Side Chair

code: 151HB

H 945 W 510 D 600 Wt 8kg
see page 120 for cushion options



Square Table 0.8m

code: 156
H 750 W 800 D 800 Wt 16kg
Seats 2 - 4 people



Rectangular Table 1.5m x 1.0m

code: 157
H 750 W 1030 L 1500 Wt 33kg
Seats 4 - 6 people



Extending Table 1.0m x 2.0m/2.9m

code: 172 H 750 W 1030 L 2000/2900 Wt 63kg Seats 6 - 10 people



Round Table 1.25mØ

code: 159X H 740 DM 1250 Wt 37kg Seats 4 - 6 people



Round Table 1.6mØ

code: 160 H 740 DM 1600 Wt 36kg Seats 4 - 6 people



Lounge Chair

code: 121

H 900 W 760 D 850 Wt 18kg







2 Seater Sofa

code: 122

H 900 W 1400 D 850 Wt 30kg







Corner Module

code: 161

H 900 W 850 D 850 Wt 19kg







Single Mid Module

code: 162

H 900 W 680 D 850 Wt 13kg







Left End Module

code: 165

H 900 W 680 D 850 Wt 14.5kg







Right End Module

code: 164

H 900 W 680 D 850 Wt 14.5kg







Coffee Table 1.2m x 0.7m

code: 155 H 430 W 680 L 1200 Wt 15kg



Side Table 0.8m x 0.8m

code: 125

H 430 W 800 D 800 Wt 12kg







Adjustable Sunbed

code: 154

H 300/840 W 660 D 2080 Wt 24kg

see page 120 for cushion options

Adjustable Sling Sunbed

code: 154CS H 300/880 W 665 D 2070 Wt 20kg

Sunbed Side Table

code: 149 H 300 W 350 L 450 Wt 4kg





Sherwood



Our Sherwood range is made from Acacia hardwood and designed to have a textured rustic finish.

The finish of this collection is achieved by brushing each individual component prior to assembling the furniture.

Whether you are looking for a bench, a dining set or lounger, there will be something to suit your taste and budget.

Our Acacia is FSC® 100% certified.



painted acacia

 $[\]hbox{``For full warranty information, please visit: www.alexander-rose.co.uk/about/our-warranty}$



354S





320STS 349S





357S 381S



357S 333S 343S



321S 337S 563OAT



355S 324S 556CH







335S



327S



Sherwood



Folding Carver

code: 337S H 910 W570 D 610 Wt 7kg see page 120 for cushion options



Folding Recliner

code: 320S
H 1060 W 590 D 680 Wt 10kg
see page 120 for cushion options



Folding Sling Recliner

code: 320STS H 1050 W 590 D 680 Wt 9kg



Broadfield Armchair

code: 333S H 870 W 620 D 590 Wt 11kg see page 120 for cushion options



Broadfield Side Chair

code: 357S H 870 W 470 D 550 Wt 8kg



Square Table 0.8m

code: 381S H 740 W 800 D 800 Wt 17kg Seats 2 - 4 people



Rectangular Table 1.65m x 1.0m

code: 343S H 740 W 1650 L 1000 Wt 32kg Seats 6 - 8 people

Sherwood



Folding Table 1.1mØ

code: 336S H 730 DM 1100 Wt 17kg Seats 4 people



Folding Table 1.4mØ

code: 349\$
H 730 DM 1400 Wt 25kg
Seats 6 people



Gateleg Table 1.2m x 1.2m

code: 321S H 740 W 1200 D 1200 Wt 35kg Seats 4 people



Steamer Chair

code: 355S
H 960 W 560 D 1500 Wt 18kg
see page 120 for cushion options



Occasional Table 0.64mØ

code: 324\$
H 450 DM 640 Wt 5kg



Coffee Table 1.1m x 0.65m

code: 330S H 430 W 640 L 1120 Wt 17kg



Chorus Bench 4ft

code: 389S H 870 W 1220 D 600 Wt 20kg see page 120 for cushion options



Cuckfield Bench 4ft

code: 386S H 880 W 1200 D 650 Wt 25.5kg see page 120 for cushion options



Cuckfield Bench 5ft

code: 387S

H 880 W 1500 D 650 Wt 32.5kg
see page 120 for cushion options

Sherwood



Broadfield Bench 4ft

code: 334\$
H 870 W 1220 D 580 Wt 15kg
see page 120 for cushion options



Broadfield Bench 5ft

code: 335\$
H 870 W 1460 D 580 Wt 22kg
see page 120 for cushion options



Children's Bench 2ft

code: 327S H 600 W 750 D 400 Wt 8kg



St. George Bench 4ft

code: 346S
H 920 W 1220 D 620 Wt 25kg
see page 120 for cushion options



St. George Bench 5ft

code: 345S
H 920 W 1460 D 620 Wt 30kg
see page 120 for cushion options



Companion Set

code: 340S
H 870 W 1790 D 720 Wt 36kg
see page 120 for cushion options



Turnberry Bench 4ft

code: 332S
H 970 W 1290 D 620 Wt 23kg
see page 120 for cushion options



Turnberry Bench 5ft

code: 322S
H 970 W 1540 D 620 Wt 28kg
see page 120 for cushion options



Lutyens Bench 6ft

code: 384S H 1040 W 1800 D 640 Wt 32kg







New England



New England benches perfectly embody everything that we incorporate into our designs - ultimate comfort, classic styles and a quality finish.

Featuring a curved and elegantly slatted back, which fit to the shape of your body for ultimate comfort. We pioneered the curved back design when we first started up and it's now a common design feature in best-selling garden furniture around the globe.



 $[\]hbox{``For full warranty information, please visit: www.alexander-rose.co.uk/about/our-warranty}$



New England

We can just picture this White Painted classic bench next to a pond, or in a cosy corner of the garden.

The slatted back, the rounded arms, the curved arch at the back - they all tick that quintessentially English brief.





New England



Broadfield Bench 4ft

code: 334W H 870 W 1270 D 580 Wt 17kg

see page 120 for cushion options



Broadfield Bench 5ft

code: 335W H 870 W 1510 D 580 Wt 20kg

see page 120 for cushion options



Drachmann Bench 5ft

code: 342W
H 870 W 1510 D 580 Wt 21kg
see page 120 for cushion options



Turnberry Bench 5ft

code: 322W

H 970 W 1540 D 620 Wt 26.5kg

see page 120 for cushion options





Old England



Old England benches perfectly embody everything that we incorporate into our designs - ultimate comfort, classic styles and a quality finish. They're very similar to the benches in our Broadfield range, only with much thicker timber, for those who prefer a chunkier style.

They all have a curved and elegantly slatted back, which fit to the shape of your body for ultimate comfort. We pioneered the curved back design when we first started up and it's now a common design feature in best-selling garden furniture around the globe.



painted acacia

^{*}For full warranty information, please visit: www.alexander-rose.co.uk/about/our-warranty



Old England



Broadfield Bench 4ft

code: 334G

H 870 W 1220 D 580 Wt 15kg see page 120 for cushion options



Broadfield Bench 5ft

code: 335G

H 870 W 1460 D 580 Wt 22kg see page 120 for cushion options



Turnberry Bench 5ft

code: 322G

H 970 W 1540 D 620 Wt 31kg see page 120 for cushion options



Rectangular Table 2.0m

code: 610

H 760 W 920 L 2000 Wt 41kg Seats 6 - 8 people



Bench

code: 611

H 460 W 1780 D 400 Wt 22kg





Cornis



The beautiful wooden benches in this range all have a curved and elegantly slatted back, which fit to the shape of your body for ultimate comfort.

We pioneered these designs over 20 years ago and it's now a common design feature in best-selling garden furniture around the globe. Each bench has a crafted top and arm rail, giving it a classic style. Their our best selling bench shapes for good reason.



cornis

 $[\]hbox{``For full warranty information, please visit: www.alexander-rose.co.uk/about/our-warranty}$





Cornis



Broadfield Bench 4ft

code: 334B

H 870 W 1220 D 580 Wt 19kg see page 120 for cushion options



Broadfield Bench 5ft

code: 335B

H 870 W 1460 D 580 Wt 22kg see page 120 for cushion options



Companion Set

code: 340B

H 880 W 1790 D 720 Wt 36kg see page 120 for cushion options



St. George Bench 4ft

code: 346B

H 920 W 1220 D 620 Wt 25kg see page 120 for cushion options

Turnberry Bench 5ft

code: 322B

H 970 W 1540 D 620 Wt 26kg see page 120 for cushion options





Pine



Pine offers both quality and affordability in equal measures. It's classic, familiar and functional, and includes an adorable 2 foot children's picnic table!

This range is known for its practicality, and space-saving designs. All of the products are made from Pine which has been sourced from responsibly managed forests in Eastern Europe. The Pine has been treated to make it suitable for outdoor use, all year round. In time, these products will turn an ashy silver / grey. We recommend applying a softwood preserver annually.



pine

 $[\]hbox{``For full warranty information, please visit: www.alexander-rose.co.uk/about/our-warranty}$





312 314



310C





Pine



Picnic Table 5ft

code: 310 H 690 W 1480 L 1290 Wt 39.5kg Seats 4 people



Picnic Table 6ft

code: 316 H 690 W 1800 L 1290 Wt 44.5kg Seats 6 people



Gleneagles Picnic Table

code: 306
H 770 DM 1880 Wt 59kg
Seats 8 people



Children's Picnic Table 2ft

code: 310C H 460 W 740 L 640 Wt 12.5kg



Farmers Table 1.9m

code: 314
H 740 W 1030 L 1900 Wt 57kg
Seats 6 - 10 people



Farmers Bench 6ft

code: 312 H 460 W 1800 D 440 Wt 27.5kg



Bench 4ft

code: 298
H 915 W 1230 D 615 Wt 20kg
see page 120 for cushion options



Bench 5ft

code: 299
H 915 W 1500 D 615 Wt 24kg
see page 120 for cushion options



High Back Bench 5ft

code: 309 H 1090 W 1570 D 740 Wt 26kg





Accessories



Add a splash of colour to your lounge set, some shade from the harsh sun rays, or grab yourself some convenient storage bags. We have all the garden accessories you'll ever need to add the finishing touches to your garden oasis.

 $[\]hbox{``For full warranty information, please visit: www.alexander-rose.co.uk/about/our-warranty}$

Hardwood Parasols







Rectangular Parasol with Pulley 2.0m x 3.0m

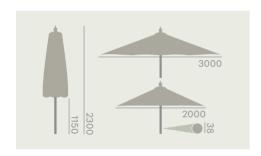
Round Parasol with Pulley 2.7mØ

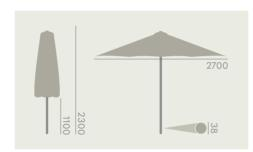
Round Parasol with Pulley 3.0mØ

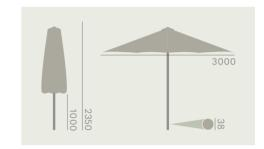












Alexander Rose hardwood parasols are operated using a pulley and locking pin system. Simply pull the rope down to raise your parasol up to the desired height and place the brass pin in one of the pole holes to secure.

To lower the parasol remove the locking pin and slowly let the rope pass through your hands until the canopy is folded.

We recommend that the parasol is not left up in windy conditions. It is essential to use an Alexander Rose base to add stability.



	GB11	GB20	GB30	7960	UHGB50	UHGB90	NC-SMALL	NC-LARGE	NC35	FC17
UP23										
UP27										
UP30										

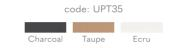
Luxe Hardwood Parasols




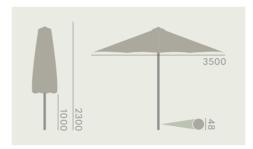
Round Parasol with Pulley 3.0mØ

Round Parasol with Pulley 3.5mØ









A twist on our classic hardwood parasol which has the same trusted pulley and locking pin system.

What's different about this parasol is the addition of faux leather patches covering the canopy's tips to reinforce the material.

The thickness of the parasol's pole has been increased and has a single central pole making for an all-round sturdier parasol.

We recommend that the parasol is not left up in windy conditions. It is essential to use an Alexander Rose base to add stability.



	GB11	GB20	GB30	7960	UHGB50	UHGB90	NC-SMALL	NC-LARGE	NC35	FC17
UPT30										
UPT35										

Aluminium Parasols



Colour Parasols







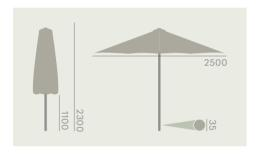
Round Parasol w. Tilt & Crank 2.5mØ

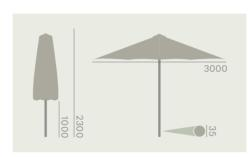
Round Parasol w. Tilt & Crank 3.0mØ





Our popular aluminium parasols come in a range of 3 colours to suit your colour scheme.





Made from durable olefin fabric, these parasols are easy to clean and simple to use with their crank handle and tilt mechanism. Pair with our range of colour matching cushions to create your own personal style.



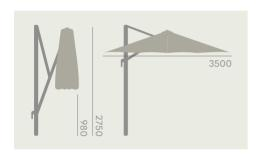
	GB11	GB20	GB30	7960	UHGB50	UHGB90	NC-SMALL	NC-LARGE	NC35	FC17
U25ALU										
U30ALU										

Cantilever Parasols



Cantilever Parasol 3.5mØ





Our elegant cantilever parasols can be positioned to provide maximum shade. They appear to float above the furniture and can be manually rotated to follow the sun.

They are free standing, which allows you to position the furniture underneath rather than around a central pole as with conventional designs. The crank mechanism enables effortless use.

UH35

The UH35 is an 8 spoke 3.5m cantilever parasol. The easy crank mechanism makes raising and lowering one smooth movement. The canopy

The parasols are made using lightweight durable polyester fabric which is water resistant and easy to clean. To clean your parasol we advise that the fabric is kept attached to the frame. For best results use a soft brush or broom and warm soapy water. For stubborn stains the canopy can be removed and washed at 30°C. Once washed it is important to put the canopy back on the frame to dry.

can be adjusted into 7 positions to give maximum shade from the sun. Use with our UHGB90 granite base. The UH35 comes with a night cover.



UH30S

	UHGB50	UHGB90	PB80	PB100	NC-SMALL	NC-LARGE	NC35	FC17
UH35								

Cantilever Parasols





Cantilever Parasol 3.0mØ

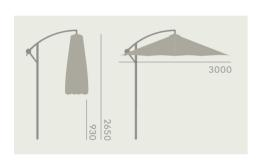
Cantilever Parasol 3.0mØ

Cantilever Parasol 3.0m x 3.0m














UHP

The UHP parasol is easy to operate with a simple handle and lock mechanism.

To rotate the parasol simply unlock the handle and move into the desired position, and then lock the handle to secure.

The UHP can be easily bolted to an Alexander Rose UHGB50 granite base. To be used with a FC17 cover.

UH30

The UH30 is an 18 spoke curved 3.0m cantilever parasol.

It's easy to raise and lower the canopy with a crank handle mechanism.

The canopy can be adjusted into 7 positions to give maximum shade from the sun.

For use with the UHGB90 granite base. Comes with a night cover.

UH30S

The UH30S is an 8 spoke 3.0m square cantilever parasol.

It's easy to raise and lower the canopy with a crank handle mechanism.

The canopy can be adjusted into 7 positions to give maximum shade from the sun.

For use with the UHGB90 granite base. Comes with a night cover.

	UHGB50	UHGB90	PB80	PB100	NC-SMALL	NC-LARGE	NC35	FC17
UHP			•					•
UH30								
UH30S		•	•				•	

Bases



Granite Base 11kg

code: GB11 H 340 W 380 D 380 Wt 11kg



Granite Base 20kg

code: GB20 H 360 W 400 D 400 Wt 20kg



Granite Base 30kg

code: GB30 H 360 W 500 D 500 Wt 30kg

We recommend the GB11 (11kg) for a four seater set.

We recommend the GB20 (20kg) for six seat sets or more.

We recommend the GB30 (30kg) for six seat sets or more.



Composite Base 12kg

code: 7960 H 160 W 450 D 450 Wt 12kg



Cantilever Base 50kg

code: UHGB50
H 70 W 600 D 600 Wt 50kg
Comes with integrated wheels



Cantilever Base 90kg

code: UHGB90
H 140 W 760 D 760 Wt 90kg
Comes with locking wheels

The composite base is for use with parasols being used through the centre of a table.

It has 2 locking handles on the stem of the base to secure the parasol in place, minimising movement.

The UHGB50 base is designed to be used with the UHP range of cantilever parasols.

It has convenient small wheels, allowing the base to be moved along a flat surface easily.

The UHGB90 base has been designed to be used with the UH35, UH30 and UH30S.

The UHGB90 has locking wheels, allowing the base to be moved along a flat surface easily. The wheels lock in place to prevent any movement when not in use.

Cushion Storage Bags





code: PB80 - 80kg H 12 W 520 D 520 Wt 80kg code: PB100 - 100kg H 20 W 870 D 870 Wt 100kg

This base comes as an empty shell, which you simply add water to, bringing the weight up to 80kg/100kg. For use with our cantilever parasols.



Polyester Small Cushion Bag

code: FC16 H 500 W 1200 D 370

The small cushion bag is designed for seat pads and recliner cushions, it will also hold several scatter cushions. All of our bags are weather resistant. We recommend storing cushions in the bag in a dry place when not required.



Ripstop Large Cushion Bag

code: FC23 H 800 W 1800 D 470

The large cushion bag is designed for our larger cushion pieces, such as the Ocean Hut, modular sofa sets and Beach Lounge sets. We recommend storing cushions in the bag in a dry place when not required.



Furniture Covers

Our covers are breathable and protect against the build up of dirt and ensure less furniture maintenance is required. The covers come with ties and cords for securing to the furniture. It may be necessary to place an object such as a bucket between the furniture and the cover. This will reduce the amount of sagging and will help the airflow around the furniture.



Polyester Weave Armchair Cover

code: FC19 H 860 W 600 D 630



Polyester Steamer Chair Cover

code: FC9 H 1000 W 600 D 1150



Polyester Round/Oval Table Cover

code: FC10 - H 900 DM 1300 code: FC1 - H 900 DM 2100 code: FC6 - H 900 DM 3200



Ripstop Rectangular Table Cover

code: FC14 H 900 W 1650 D 2500 code: FC2 H 900 W 1780 D 2800 code: FC44 H 820 W 1950 D 3170 code: FC43 H 820 W 1950 D 3170



Polyester Square Table Cover

code: FC33 H 900 W 1250 D 1250



Ripstop Parasol Cover

code: NCS H 1750 W 410 D 410 code: NCL H 2350 W 500 D 500



Ripstop Cantilever Cover

code: FC17 H 2000 W 510 D 300



Polyester Cantilever Cover

code: NC35 H 2400 W 600 D 400



Polyester Bench Cover



Ripstop Companion Set Cover

code: FC7 (4ft) - H 900 W 1350 D 660 code: FC8 (5ft) - H 900 W 1600 D 660 code: FC18 (6ft) - H 900 W 1910 D 660 code: FC31 (5ft) - H 1100 W 1600 D 700 code: FC12 H 850 W 1800 D 650



Polyester Lovers' Recliner Cover

H 900 W 1670 D 900

Polyester Sunbed Cover



Polyester Relax Hut Cover

code: FC20 H 380 W 780 D 2080 code: FC21 H 2100 W 2200 D 1500



Polyester Swing Seat Cover

Ripstop Beach Lounge Cover (6 Pack)

code: FC3 H 1960 W 1980 D 1500 code: FC38 H - W - D - Wt -

Premium Olefin Cushions

Composition: Fabric 100% Olefin 230 grams, Filling 100% Ultraspring Fibre.



Seat Pad

code: 563

To fit: 337S, 338S, 354S, 115, 108

Oatmeal





Armchair Cushion

code: 565

To fit: 106, 129, 333S, 340S, 340B







Armchair Cushion

code: 150C

To fit: 150HB







Recliner Cushion

code: 562

To fit: 107, 320S

Oatmeal Green Charcoal



Steamer Cushion

code: 556

To fit: 148, 355S

Oatmeal Green Charcoal



Olefin Bench Cushion

code: 566 (4ft) - Does **not** fit: 298, AC1405

code: 567 (5ft) - Does not fit: 111, 137, 299

Oatmeal

Green Charcoal



Sunbed Cushion

code: 154C

To fit: 154

Oatmeal Charcoal



Swing Seat Cushion & Canopy

Cushion: 569

Oatmeal

To fit: 193, 693

Canopy: 560 **To fit:** 193

Green

Ecru Green

Polyester Cushions

Composition: Fabric 100% Polyester 180 grams, Filling 100% Ultraspring Fibre.



Seat Pad

code: 583

To fit: 337S, 338S, 354S, 108

Ecru



Armchair Cushion

code: 565SPEC

To fit: 106, 129, 333S, 340S, 340B

Ecru



Recliner Cushion

code: 562SPEC

To fit: 107, 320S, 320B

Ecru



Steamer Cushion

code: 556SPEC

To fit: 148, 355S



Polyester Bench Cushion

code: 578 (4ft) - Does not fit: 298, AC1405

code: 579 (5ft) - Does not fit: 111, 309, 137, 299





Sunlounger Cushion

code: 561SPEC

To fit: 154

Olefin & Polyester Cushions

These cushions come with string ties for securing to the furniture.

The fabric is resistant to shrinking and staining. We recommend storing the cushions in a dry environment during wet weather and over winter.

Cushion Cleaning Tips

- 1. Brush off any loose dirt.
- 2. Spray the area with our Fabric Cleaner and leave for 10 minutes.
- 3. Work the solution into the fabric with a damp cloth.
- 4. Rinse away with cold water.
- 5. Allow the fabric to air dry.
- 6. Spray the cushion with our Fabric Protector to prevent future staining and to add a layer of water resistance.

Do not dry clean, iron, steam iron or tumble dry cushions.

Do not use bleach or strong detergents



Inscriptions & Anchors







Engraved Brass Plaque

code: BP H 50 W 153

Max Words: 18 (5 Lines). Other sizes on request.

Stainless Steel Plaque

code: SP H 50 W 153

Max Words: 18 (5 Lines). Other sizes on request.

Direct Engraving

code: ENGRAVE

H - W -Max Words: 30 (2 Lines). Logo Engraving Available.



Bolt Down Anchor - Soft Ground

code: BA1

code: BA2* *Includes Installation Tool



Bolt Down Anchor - Hard Ground

code: BA3

H - W -

Bolt down anchors for hard ground and concrete surfaces.

Bench Engravings

Alexander Rose offers an engraving service with three options: brass plague, stainless steel plague and direct engravings onto our furniture. Our brass plaque offers a more traditional look for your inscription. Stainless steel plagues provide a more contemporary look with a silver shine, and they will not rust.

If you are looking for something unique we offer a direct engraving service. Your inscription is carved directly into the timber by a computer-aided engraving machine. A direct engraving will mellow down along with the bench to a silver/grey finish if left untreated.

Furniture Anchors

We have designed two types of anchors for different surfaces, the most common being lawns. Using an Alexander Rose soft ground anchor kit avoids the need for concrete. Installation is quick and easy without any mess.

Our soft ground anchors come with solid brass plates that screw onto the outside legs. These have sleeves to allow the anchors to pass through and penetrate the surface. When an anchor approaches its maximum depth (500mm) a curved fluke is released to grip the bench further into the surface, adding more security. Our hard ground anchors are designed to be used with concrete. They have a maximum depth of 110mm and require a 20mm masonary drill bit to install them.

Fabric Treatments

To keep your cushions looking their best, clean regularly using our Fabric Cleaner. Dampen the fabric, spray the cleaner onto the affected area and leave for 3-10 minutes, allowing it to work it's magic. Rinse with clean water and allow to dry. Add a layer of protection once dried, using the Fabric Shield – this adds a layer of water resistance and helps to prevent stains.



Fabric Cleaner

code: GT6

Vol 1000ml

Keep your furniture in beautiful condition with our fabric cleaner, which removes dirt and stains like magic.

Can be used on: All Fabrics



Fabric Shield

code: GT10 Vol 1000ml

Add a protective layer to your fabrics with our Fabric Shield. It will repel any water it comes into contact with, which helps to maintain the new look for longer and will help to prevent stains in the future too.

Can be used on: All Fabrics



Timber Treatments







Timber Cleaner

Colour Protector

Timber Shield

Vol 1000ml

code: GT2

Vol 1000ml

Vol 1000ml

Gives a uniformed appearance. Slows the discolouration from sunlight

Makes timber repellent to water and moisture. Helps

Cleans and brightens weathered timbers.

Can be used on: Dark Acacia, Teak, Roble

Water based

Can be used on: **Teak, Roble**Water based

Can be used on: Teak, Roble

Water based





Cornis Oil

Timber Treatment

Timber Sealer

code: ARTB Vol 500ml

Vol 500ml

Vol 500ml

Helps restore Oiled Mahogany timber back to its original brownish colour.

Protects the natural look of all upainted hardwood timbers by enhancing its appearance.

Protects against weathering and reduces moisture absorption.

Use after Timber Treatment for extra protection

Can be used on: Oiled Mahogany
Oil based

Can be used on: **Dark Acacia**Oil based

Can be used on: Sherwood

Oil based

Over time, as part of the natural weathering process, cracks and splits will appear in the wood, particularly on the end grain and to a lesser extent on the surface. The drier the wood, the more cracks will appear due to the evaporation of natural oils and minerals from exposure to the elements. As with most

and minerals from exposure to the elements. As with most hardwoods, this is a normal characteristic for any timber which remains outdoors. Our timber furniture is designed with this

in mind and its strength and durability will remain unaffected.

Wooden furniture can be treated with our specially formulated care products to give a beautiful rich finish and enhance the look of the wood.



Sherwood Treatment

code: ARSH

Vol 500ml

An acrylic based coating designed for the restoration of Alexander Rose Sherwood furniture, where the finish has become damaged, weathered or worn off.

Can be used on: Sherwood

Acrylic based









+44 (0) 1444 258 928



customerservices@alexander-rose co.uk



www.instagram.com/alexander.rose.furniture



www.facebook.com/alexanderrosefurniture



www.alexander-rose.co.uk